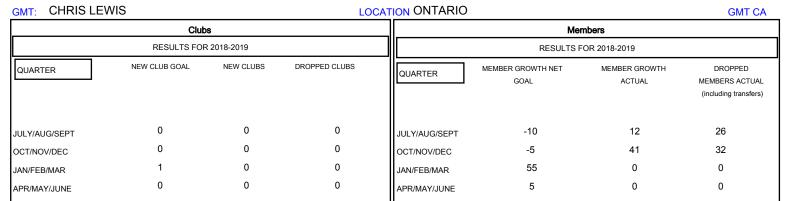
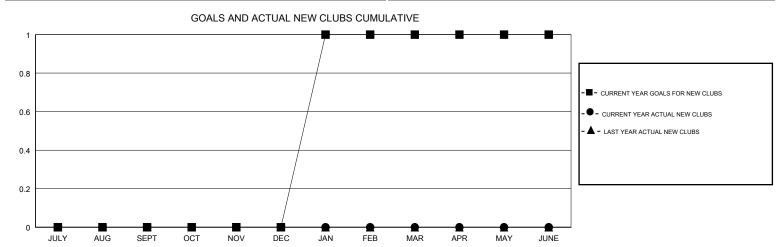


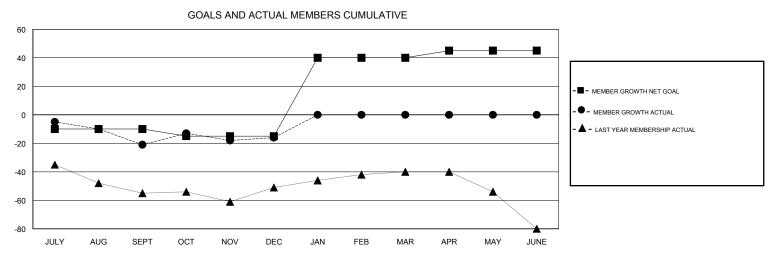
MONTHLY MEMBERSHIP PROGRESS REPORT

District A 4

Results as of: 12/31/2018







DROPPED CLUBS: 0		22 CLUBS OF 63 ADDED 1 OR MORE NEW MEMBERS	GENDER DISTRIBUTION MALE 1,073 (74.93%) FEMALE 359 (25.07%)	
DROPPED MEMBERS			Women Percentage Fiscal Year Goal: 25%	
DECEASED	14	CLICK HERE FOR CUMULATIVE MEMBERSHIP DATA	TOTAL FAMILY UNIT MEMBERS	218
CLUB CANCELLED	0			110
OTHER	44		FAMILY MEMBERS PAYING HALF 1 DUES	
TOTAL	58			